
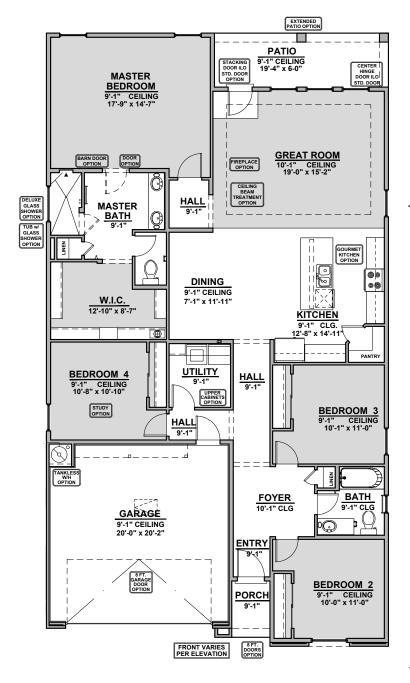


## **Tularosa**

1,980 Square Feet Community: Valencia Park







Ranch (R)



Southwest (S)



Modern Farmhouse (I)

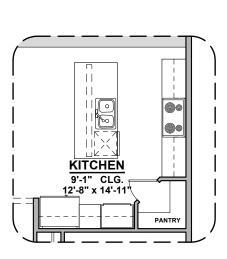
Garage	Orientation: Left	Right
--------	-------------------	-------

- Home is complete and accepted as built.\_\_\_\_\_
- Home construction is in process, buyer accepts all option locations.\_\_\_\_\_



## **Tularosa Options**

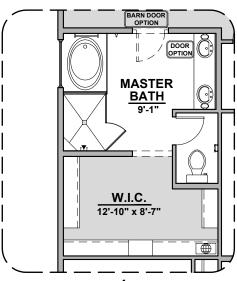
1,980 Square Feet Community: Valencia Park



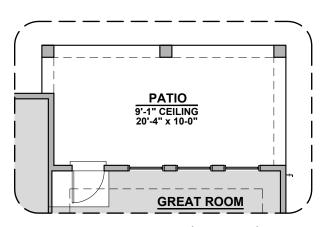
Gourmet Kitchen Option



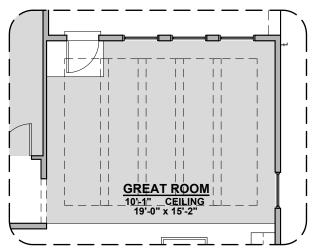
Deluxe Glass Shower Option



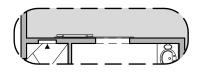
Tub w/ Glass Shower Option



**Extended Patio Option** 



Ceiling Beam Treatment Option



Barn Door Option

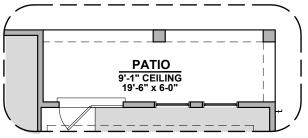




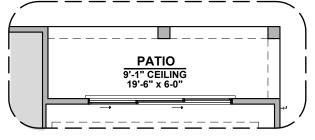
## **Tularosa Options**

1,980 Square Feet Community: Valencia Park

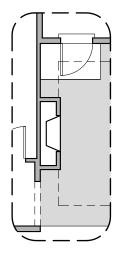




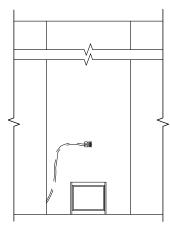
Center Hinge Door ILO Std. Door Option



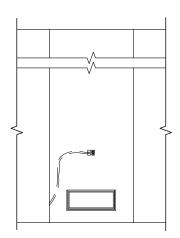
Stacking Door ILO Std. Door Option



Fireplace Option



Traditional Fireplace Option



Contemporary Fireplace Option