


Prado

1,525 Square Feet Community: Valencia Park

PATIO 9-'1" CEILING 10'-2" x 6'-2" ΠΠΓ CENTER HINGE ILO SLIDING GLASS DOOR OPTION MASTER **GREAT ROOM** DINING BEDROOM 10-'1" CEILING 14'-9" x 14'-1" 9'-1" CEILING 9'-2" x 13'-2" 9-1" CEILING 12'-10" x 13'-2" IRE PLACE OPTION CEILING BEAM REATMENT KITCHEN 9'-1" CEILING 12'-6" x 11'-1" BARN DOOR OPTION Ranch (R) 06 00 ro)× OPTION UTIL MSTR UB W/GLAS SHOWER OPTION CABINETS ABOVE W&D BATH ASS DOC PANTRY Ω 0 W.I.C. Π HALL BEDROOM #2 9'-1" CLG 9'-1" CEILING 10'-3" x 10'-10" Ļ à BUILT-IN SHELVING OPTION TER HE BATH ENTRY GARAGE Southwest (S) 9'-1" CEILING 19'-8" x 21'-1" BEDROOM #3 PORCH 10'-1" CI G 9'-1" CEILING 11'-10" x 10'-8" FRONT VARIES **Garage Orientation: Left** Right Modern Farmhouse (I) Home is complete and accepted as built. Home construction is in process, buyer accepts all option locations.

© 2024 Hakes Brothers, Floor plans, elevations, and specifications are subject to change without notice. The above floor plan and elevations are artistic representations only and are not exact schematics of the home. The actual home may vary in dimensions and layout. For more information, see a sales representative. 028 RS 10.10.24

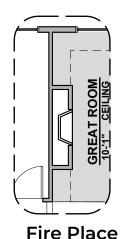
hakesbrothers.com

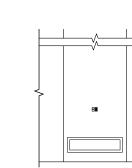




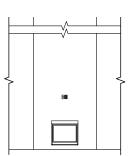
Prado Options

1,525 Square Feet **Community: Valencia Park**

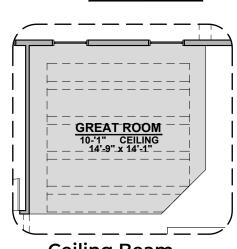




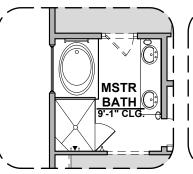
Contemporary **FirePlace**



Traditional **FirePlace**



Ceiling Beam Treatment



Tub w/ Glass Shower

KITCHEN 9'-1" CEILING 12'-6" x 11'-1'

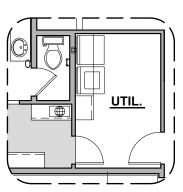
Gourmet Kitchen

RA × 0 6

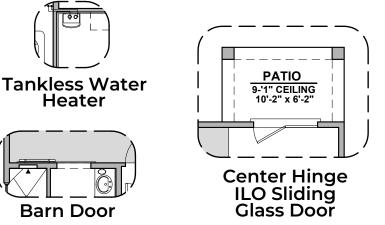
PANTRY



Deluxe Glass Shower



Laundry Door Option





LOW VOLTAGE LEGEND DESCRIPTION

COAXIAL CABLE

DATA

ISP JUNCTION

LOGO .

 \bigoplus

© 2024 Hakes Brothers, Floor plans, elevations, and specifications are subject to change without notice. The above floor plan and elevations are artistic representations only and are not exact schematics of the home. The actual home may vary in dimensions and layout. For more information, see a sales representative. 028 RS 10.10.24

Barn Door

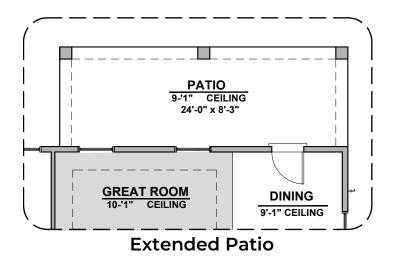


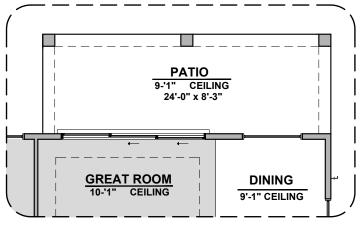
hakesbrothers.com

Prado Options

1,525 Square Feet Community: Valencia Park

LOW	LOW VOLTAGE LEGEND	
LOGO	DESCRIPTION	
\odot	COAXIAL CABLE	
	DATA	
	ISP JUNCTION	





Stacking Door ILO Standard Door *Note: Extended patio option must be selected